
# **MOUNTING INSTRUCTION**



WATER HEATING PLATE
PVC 120x40, 120x50
POLYMER CONCRETE 120X40, 120X50, 140X50



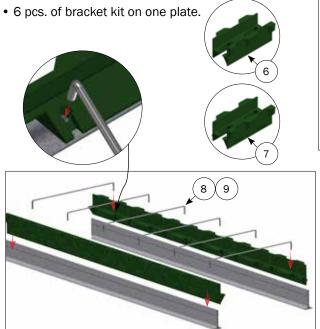
ACO FUNKI A/S

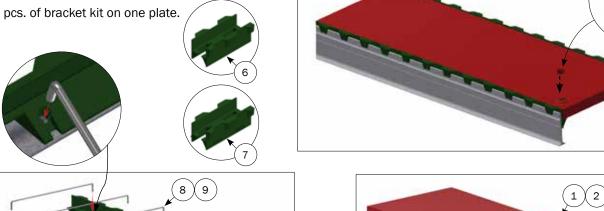
Kirkevænget 5 DK-7400 Herning

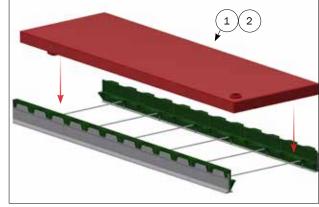
Tel. +45 9711 9600 www.acofunki.com www.egebjerg.com

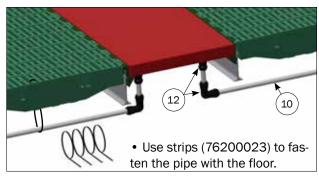
## **Mounting on support**

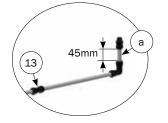
• Bracket kit (7) is used for delta supports (560290,7910290).

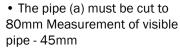












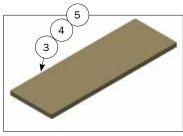
• Use connector, for joining pipe parts.



• It is recommended to use pipe insulation on the pipes (see picture 1, page 4, marked in red), to achieve the same temperature on all plates.

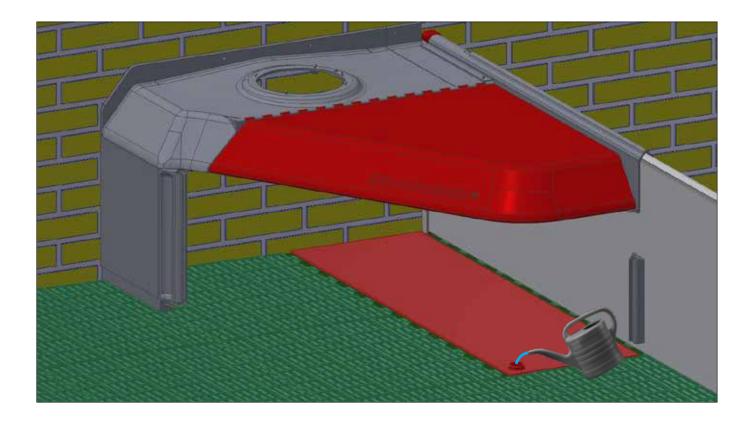


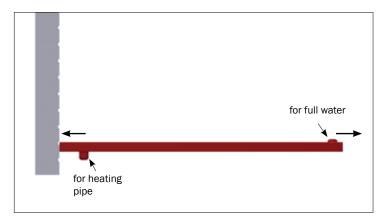
	Item nr.	Description
1	563040	WATER HEATING PLATE 120X40 CM PVC, WITH STAINLES STEEL PIPE INSERT $1\!\!/2$ " FEMALE THRED
2	563050	WATER HEATING PLATE 120X50 CM PVC, STAINLES STEEL PIPE INSERT, ½" FEMALE THRED
3	12631	WATER HEATING PLATE 120X40 CM, 120W WITH PVC PIPE INSERT, ½" FEMALE THRED
4	12633	WATER HEATING PLATE 120X50 CM,120W WITH PVC PIPE INSERT, ½" FEMALE THRED
5	12630	WATER HEATING PLATE 140X50 CM, 140W WITH PVC PIPE INSERT ½" FEMALE THRED
6	4960560	BRACKET KIT FOR HEATING PLATE
7	4960614	BRACKET KIT FOR HEATING PLATEON DELTA SUPPORT
8	17274	STEEL BRACKET FOR AXIAL DIMENSION 40 CM HEATING PLATES
9	17367	STEEL BRACKET FOR AXIAL DEMENSION 50 CM HEATING PLATES
10	563004	PEX HEATING PIPE 16 X 2 MM, PRICE PER. M, 120 M IN ROLL
11	563005	Ø18 MM PIPE INSULATION WITH 13 MM INSULATION, 2 METERS LONG
12	560315	CONNECTING ANGLE, 2 PCS. PER SAT FOR 16X2 MM
13	23900662	AQUASPEED CONNECTOR 16 MM FOR FLOOR HEATING
14	563051	PLUG FOR WATER HEATING PLATE 563050 AND 563040



• Water heating plate in polymer concrete are installed in the same way.

## **Heating unit**





• The amount of water must be checked every 3 weeks.

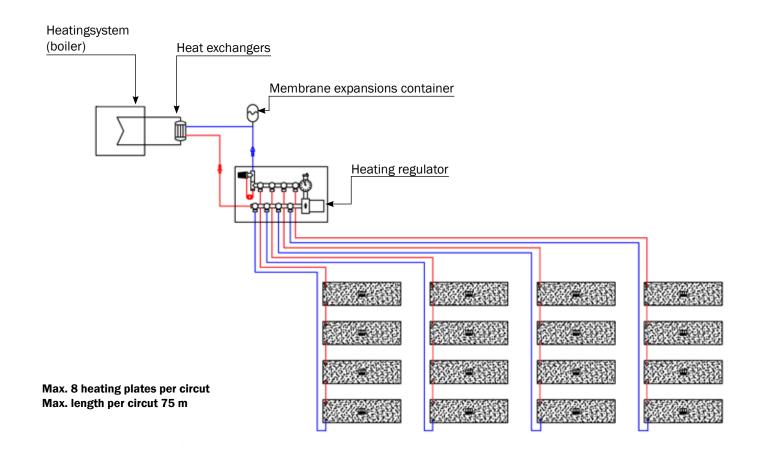
Plate 120x40 - 10L Plate 120x50 - 11L

• Make sure that the access for the heating hose must lie against the wall, and the access for full water to the center of the "room".

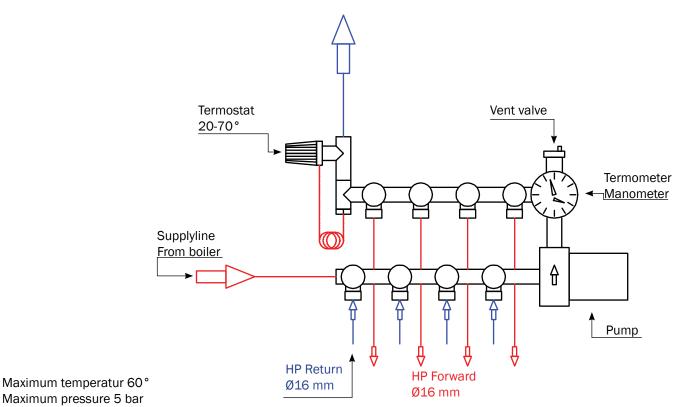


- $\bullet\,\mbox{The temperature}$  of the heating plates is controlled via the heating unit.
- See mounting instruction M-8525 for further information.

## Overview of heating unit in operation



#### Return to boiler



Thermal conductivity Polymer concrete: 1,5 W/mK

Thermal conductivity PVC: 0.5 W/mK

Maximum pressure 5 bar

Thermal conductivity Copper pipe: 370 W/mK

The system can be connected either as forward regulated or return regulated.

M-8523\_GB